# RoHS Compliant



MABACT0060 V1P


# 1:1 Transmission Line Transformer 5-1200MHz

#### **Features**

- Surface Mount
- 1:1 Impedance, with tertiary winding.
- Excellent amplitude and phase balance
- 260°C Reflow Compatible
- RoHS\* Compliant
- Available on Tape and Reel. Reel quantity 2000

## **Description**

M/A-COM's MABACT0060 is a 1:1 RF transmission line balun transformer in a low cost, surface mount package. The tertiary winding improves amplitude and phase balance. Ideally suited for high volume CATV/Broadband applications.



## **Pin Configuration**

Pin No.	Function	
1	Secondary Dot (output 2)	
2	Not Connected (ground)	
3	Secondary (output 1)	
4	Primary Dot (input)	
5	Primary (ground)	

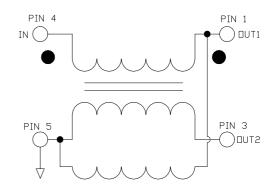
# **Ordering Information**

Part Number	Package		
MABACT0060TR	2000 piece reel		

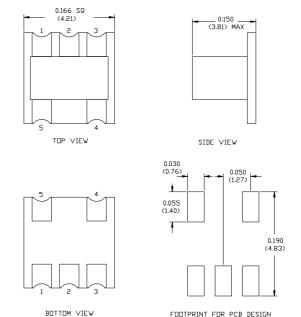
Note: Reference Application Note **M513** for reel size information.

\* Restrictions on Hazardous Substances, European Union Directive 2002/95/EC.

## **Schematic**



# Case Style: SM-164



Dimensions in inches [mm] Tolerance:  $.xx \pm .02$ ,  $.xxx \pm .010$ 

India Tel: +91.80.4155721
China Tel: +86.21.2407.1588
Visit www.macomtech.com for additional data sheets and product information.





1:1 Transmission Line Transformer 5-1200MHz

MABACT0060 V<sub>1</sub>P

# Electrical Specifications: $T_A = 25$ °C, $Z_0 = 50\Omega^1$

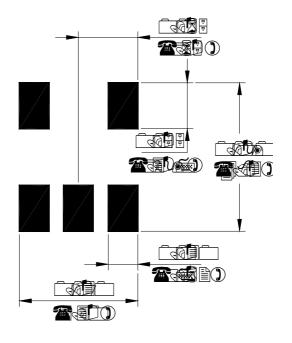
Parameter	Test Conditions	Units	Min	Тур	Max
Insertion Loss	5 - 1000 MHz	dB	-	0.6	1.0
Insertion Loss	1000 - 1200 MHz	dB	-	0.8	1.1
Amplitude Unbalance (Nominal 0dB)	5 - 50 MHz	dB	-	0.35	± 0.8
Amplitude Unbalance (Nominal 0dB)	50 - 1200 MHz	dB	-	0.1	± 0.5
Phase Unbalance (Nominal 180°)	5 - 50 MHz	0	-	3	± 13.0
Phase Unbalance (Nominal 180°)	50 - 1000 MHz	0	-	2	± 4.5
Phase Unbalance (Nominal 180°)	1000 - 1200 MHz	0	-	3	± 10.0
Input Return Loss	5 - 50 MHz	dB	18	24	-
Input Return Loss	50 - 1200 MHz	dB	10	13	-

# **Absolute Maximum Ratings <sup>1,2</sup>**

Parameter	Absolute Maximum		
Max Input Power	250mW		
DC current	240mA		
Operating Temperature	-40°C to +85°C		
Storage Temperature	-55°C to +100°C		

- 1. Exceeding any one or combination of these limits may cause permanent damage to this device.
- M/A-COM does not recommend sustained operation near these survivability limits.

# **Recommended PCB Configuration**



• India Tel: +91.80.4155721 Visit www.macomtech.com for additional data sheets and product information.

• China Tel: +86.21.2407.1588





1:1 Transmission Line Transformer 5-1200MHz

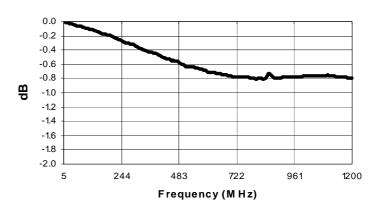
MABACT0060 V<sub>1</sub>P

# Typical Performance Curves, $T_A = 25^{\circ}C$ , $Z_0 = 50\Omega$

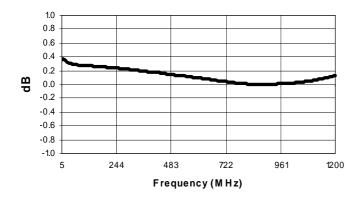
## Insertion Loss 1 (through pin 4 to pin 3)

#### 0.0 -0.2 -0.4 -0.6 -0.8 -1.0 -1.2 -14 -16 -1.8 -2.0 244 1200 Frequency (MHz)

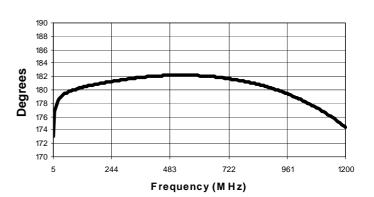
## Insertion Loss 2 (coupled pin 4 to pin 1)



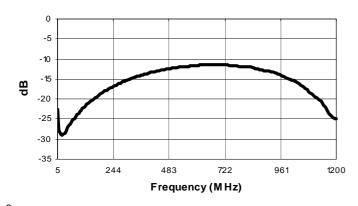
## **Amplitude Unbalance**



### **Phase Balance**



## **Input Return Loss**



- North America Tel: 800.366.2266 Europe Tel: +353.21.244.6400 • China Tel: +86.21.2407.1588
- India Tel: +91.80.4155721
  - Visit www.macomtech.com for additional data sheets and product information.